



#### INVESTOR PRESENTATION

# Full year results 2023

Jenny Winter, Chief Executive Officer Chris Brewster, Chief Financial Officer

### **Disclaimer**

The information contained in this confidential document ("Presentation") has been prepared by the Company. It has not been verified by the Company and is subject to material updating, revision and further amendment. This Presentation has not been approved by an authorised person in accordance with Section 21 of the Financial Services and Markets Act 2000 and therefore it is being delivered for information purposes only to a very limited number of persons and companies who are persons who have professional experience in matters relating to investments and who fall within the category of person set out in Article 19 of the Financial Services and Markets Act 2000 (Financial Promotion) Order 2005 (the "Order") or are high net worth companies within the meaning set out in Article 49 of the Order or are otherwise permitted to receive it. Any other person who receives this Presentation should not rely or act upon it. By accepting this Presentation and not immediately returning it, the recipient represents and warrants that they are a person who falls within the above description of persons entitled to receive the Presentation. This Presentation is not to be disclosed to any other person or used for any other purpose.

The matters referred to in the Presentation may (in whole or in part) constitute inside information for the purposes of the Market Abuse Regulation ("MAR"). Without limiting the obligations imposed under MAR, by receiving the Presentation you agree that you must not deal in (or encourage another person to deal in) the Company's shares or securities or base any behaviour on such information until such information has ceased to be inside information for the purposes of MAR.

While the information contained herein has been prepared in good faith, neither the Company nor any of its shareholders, directors, officers, agents, employees or advisers give, have given or have authority to give, any representations or warranties or other assurance (express or implied) as to, or in relation to, the accuracy, fairness, reliability or completeness of the information in this Presentation, or any revision thereof, or of any other written or oral information made or to be made available to any interested party or its advisers, including the talks given by presenters and any question and answer sessions (all such information being referred to as "Information") and liability therefore is expressly disclaimed. Accordingly, neither the Company nor any of its shareholders, directors, officers, agents, employees or advisers take any responsibility for, or will accept any liability whether direct or indirect, express or implied, contractual, tortious, statutory or otherwise, in respect of, the accuracy or completeness of the Information or for any of the opinions contained herein or for any errors, omissions or misstatements or for any loss, howsoever arising, from the use of this Presentation.

Neither the issue of this Presentation nor any part of its contents is to be taken as any form of commitment on the part of the Company to proceed with any transaction and the right is reserved to terminate any discussions or negotiations with any prospective investors. In no circumstances will the Company be responsible for any costs, losses or expenses incurred in connection with any appraisal or investigation of the Company. In furnishing this Presentation, the Company does not undertake or agree to any obligation to provide the recipient with access to any additional information or to update this Presentation or to correct any inaccuracies in, or omissions from, this Presentation which may become apparent.

This Presentation should not be considered as the giving of investment advice by the Company or any of its shareholders, directors, officers, agents, employees or advisers. In particular, this Presentation does not constitute, or form part of, any offer or invitation to subscribe for or purchase any securities and neither this Presentation nor anything contained herein shall form the basis of any contract or commitment whatsoever. Each party to whom this Presentation is made available must make its own independent assessment of the Company after making such investigations and taking such advice as may be deemed necessary. In particular, any estimates or projections or opinions contained herein necessarily involve significant elements of subjective judgment, analysis and assumptions and each recipient should satisfy itself in relation to such matters.

Neither this Presentation nor any copy of it may be (a) taken or transmitted into Australia, Canada, Japan, the Republic of Ireland, the Republic of South Africa or the United States of America (each a "Restricted Territory"), their territories or possessions; (b) distributed to any U.S. person (as defined in Regulation S under the United States Securities Act of 1933 (as amended)) or (c) distributed to any individual outside a Restricted Territory who is a resident thereof in any such case for the purpose of offer for sale or solicitation or invitation to buy or subscribe any securities or in the context where its distribution may be construed as such offer, solicitation or invitation, in any such case except in compliance with any applicable exemption. The distribution of this document in or to persons subject to other jurisdictions may be restricted by law and persons into whose possession this document comes should inform themselves about, and observe, any such restrictions. Any failure to comply with these restrictions may constitute a violation of the laws of the relevant jurisdiction. By receiving this document, you agreed to be bound by the restrictions in this disclaimer.



# Strategic priorities underpinned by strong foundations

#### **ORGANIC GROWTH**

Develop and nurture new and existing veterinary brands that deliver sustainable revenue with attractive margins



#### **INORGANIC GROWTH**

Pursue external opportunities that enhance revenue and profitability, expand geographic reach and scale and strengthen the pipeline through early and late stage in-licensing

#### **NEW PRODUCT DEVELOPMENT**

Leverage our science focus and development capability to generate innovative treatments that have the potential to advance veterinary practice

**Strong finances:** Strong balance sheet provides the firepower and flexibility to pursue inorganic and organic growth

**People:** A highly capable team with an intimate knowledge of animal health customers across our markets

**Operational excellence:** Mature capabilities and processes to exploit opportunities



# Highlights for 2023

#### **ORGANIC GROWTH**

- Positive market response to Plaqtiv+ dental range
- Daxocox records double-digit growth across direct sales territories
- Equine benefits from return of Danilon to UK business



- Animalcare continues to be highly active in pursuit of M&A and partnering opportunities
- Disposal of Identicare (post year-end) crystallises significant value from non-core business

#### **NEW PRODUCT DEVELOPMENT**

- Orthros Medical VHH antibody pre-clinical studies continue to progress
- Programme extended to cover equine conditions



• Balance sheet stronger than ever; supporting pursuit of growth opportunities

People:

- Resources re-aligned to support pursuit of M&A. New organisation increases commercial capabilities
- Ed Torr to succeed Jan Boone as Non-Executive Chair

**Operational Excellence:** 


• Change in Supply Chain leader to drive robust supply chain and supplier management.



## Dynamic, growing animal health market

### Competitive sector with attractive long-term fundamentals

- Global market grew c.5% in 2023; Europe up c.7%
- Companion Animals the main driver of growth
- Continuing high levels of pet ownership<sup>1</sup>
- Increased propensity to spend on pet wellbeing<sup>2</sup>
- Changing customer base with different demands
- Novel/innovative products driving growth and commanding higher margins
- Growing influence of veterinary corporates
- Increased appetite for M&A of all types





<sup>1</sup> https://animalhealtheurope.eu/facts-and-figures/

<sup>2</sup> https://www.euromonitor.com/article/humanisation-a-key-driver-of-pet-product-sales


# Strong performance in line with market expectations



Up 2.5% at CER

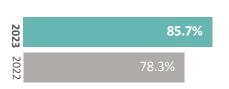
Gross margin ↑1.5%

58.3%



Underlying cash conversion

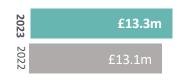
85.7%





↑1.5%


£13.3m



Underlying EBITDA margin **17.9%** (18.3% for 2022)

Net debt/cash\*\*
↓£4.1m

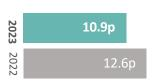
£1.7m



**Underlying EPS** 

**↓13.5%** 

10.9p



Board declares increased final dividend of 3.0 pence per share



<sup>\*</sup> Alternative Performance Measures (APMs) are reconciled to statutory results in the Chief Financial Officer's review and within the notes to the unaudited consolidated financial statements.

<sup>\*\*</sup> Excluding IFRS 16 leases

# Growth in revenues and gross margins

### **Underlying financial results**


Revenue increase of 3.8% (AER) with strong second half

- Growth across all three product categories
   Increase in gross margins, up 1.5% versus prior year
- Reflects product mix and targeted pricing action to help mitigate inflation
   Underlying EBITDA of £13.3m, increase of 1.5%
- Group continues to invest in people and new product pipeline

	2023	2022	AER
Revenue	£74.4m	£71.6m	3.8%
Gross profit	£43.3m	£40.7m	6.6%
Gross margin %	58.3%	56.8%	1.5%
Underlying EBITDA	£13.3m	£13.1m	1.5%
Underlying EBITDA margin %	17.9%	18.3%	(0.4%)

### Drivers helping underpin gross margin growth

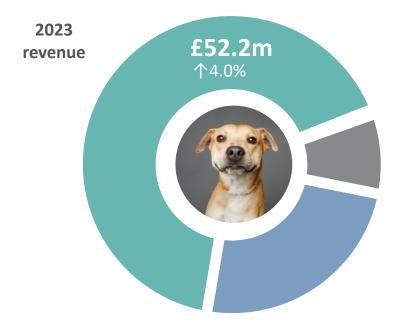
- Concentration of investment in growing Companion Animals segment
- Sales and marketing investment in larger selling, higher margin products
- Portfolio re-engineered to focus on novel, higher margin products such as Plaqtiv+ and Daxocox
- Management of supply chain and increased COGs in inflationary climate

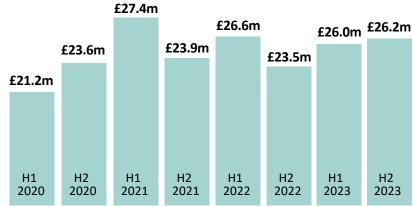




Change at

### Companion Animals: main driver of growth





#### **Evolution of revenue growth**

#### **Companion Animals: 2023 performance summary**

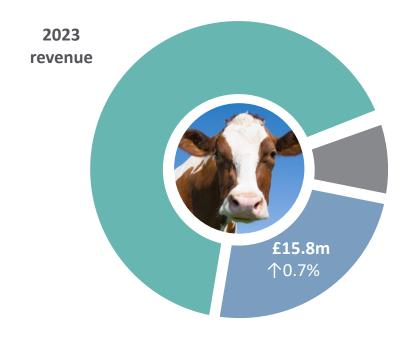
- Revenue increase of 4.0% benefiting from growth of new products which contributed £1.9m: approximately half of this generated by Plaqtiv+
- Daxocox delivered double-digit growth across direct sales territories reflecting continued investment in sales and marketing excellence
- Identicare continued strong momentum over course of 2023
- Revenue positives partly offset by competition against certain generic products, cessation of distribution arrangements and supply disruptions

#### How we see the segment

- Competitive and dynamic market
- Expected to be main source of future growth in animal health sector as pet ownership rates remain high
- Novel products driving revenue growth and demanding higher margins
- Animalcare investment in R&D, M&A, sales and marketing, etc, primarily focused on Companion Animals



# **Production Animals: continuing demand for protein**





**Evolution of revenue growth** 

#### **Production Animals: 2023 performance summary**

• Production Animal revenues, which versus the prior period to £15.8m, are chiefly generated by our Southern European and International Partners operations, was marginally up (+0.7%)

reflecting the launch of a distribution product and growth in certain brands in Spain, offset by phasing of orders and generic competition

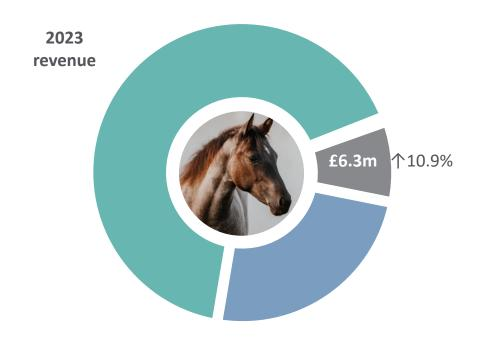
#### How we see the segment

- A growing market globally, driven by increased demand for animal protein
- European markets growing more slowly than Companion sector as regulations to limit widespread use of antibiotics enforced
- Largely price sensitive, generic markets

- **Group's Production Animal** expertise focused in Southern Europe markets (Spain, Portugal and Italy)
- Investment in sales and marketing excellence and distribution opportunities rather than M&A or R&D



## Equine and others: attractive specialist market





**Evolution of revenue growth** 

#### **Equine: 2023 performance summary**

- Equine and other sales increased Danilon growth accelerated by 10.9% to £6.3m, benefiting from bringing Danilon, one of our largest brands, back into the UK business in the second half of
  - during the second half due to stock in channel placed by our previous distributor at the end of FY 2022

#### How we see the segment

- Equine accounts for just under 3% of the European animal health market
- Owners demand increasingly specialised services
- · Increasing demand for medical care for horses
- Attractive marketplace requires experienced sales and marketing employees
- Inflation impacting traditionally high costs of ownership
- Reviewing R&D opportunities in equine



# Organic growth: new products helping drive revenues



#### Daxocox: 16% revenue growth in competitive market

Confident in future growth:

- Increasing size of elderly dog population
- Prevalence of osteoarthritis increasing (>10% in EU)
- Increased presentation and treatment
- Endorsement of NSAIDs as standard of care in guidelines (World Small Animal Veterinary Association – WSAVA)
- Clarity of Daxocox USP "makes life easier"
- New indications on track for 2025 submission
- Regulatory process for territorial expansion in progress



### Plaqtiv+: revenues increased by approx. £1m in 2023

Confident in future growth:

- Dental disease is a rapidly growing segment (Forecast >6% to 2031); veterinary segment 2020-2023 grew at ~10%
- Pet owners appreciate the different options to suit their different needs
- New product development progressing to add to the range and increase competitiveness
- Global distribution agreements in progress to maximize rest of world opportunity with partners



# Quality of portfolio continues to evolve and strengthen

**Common pet diseases**  Cruciate ligament LIFETIME VALUE stabilization Early onset cancer · Dental care Atopic dermatitis Kidney disease Neutering Heart disease Brachycephalic Cancer (BOAS) surgery Ear infection · Thyroid disease Stomach upset Arthritis Vaccines Allergy testing Injured paw

AGE OF PET

AGE OF PET

Animalcare
GROUP

Cosequin
ProAtop

ProAuris

Benazecare

Conofite

Thiamacare

Procanicare

- Animalcare's portfolio addresses important areas of medical need and lifetime stages of the pet
- The portfolio has moved from a "distribution" based business to a business where the majority of IP is either owned by ANCR or is built on a long-term and sustainable license
- With the launch of Daxocox and Plaqtiv+ the portfolio is also moving from a generic business to a novel and sustainable innovative model
- Rationalisation of portfolio from >300 to c150 brands over last five years has focused resources on larger, higher margin and more sustainable products



# Identicare disposal crystallises value of non-core asset

Refocus under specialist leadership increases value of pet reunification business

Repositioning of pet reunification business as a scalable, high margin, recurring-revenue subscription platform generates value through sale of majority stake



- Identicare maintained strong revenue and profit momentum following carve-out under specialist leadership at end of 2021
- Sales increased in FY 2023 by 34% to around £3.6m versus prior year period; EBITDA of £1.7m



#### Sale of business

- Attractive valuation reflects progress made through strategic repositioning under specialist retail data leadership
- Proceeds from transaction significantly strengthens Group's balance sheet, increasing firepower to invest in growth opportunities within core veterinary pharmaceuticals business

£24.9m

Majority stake in Identicare sold for cash consideration of £24.9m



# Transformational change strengthens firepower

# Strengthened balance sheet supports pursuit of growth opportunities

- Cash conversion improved to 85.7%
- £1.4m in R&D investment and milestone payments
- Net cash of c.£27.0m after disposal of Identicare
- Strong financial position aids pursuit of value-creating opportunities through M&A, licensing and partnerships
- Revolving credit facility expected to be renewed by 30 April 2024

expenditure

#### **Cash conversion**

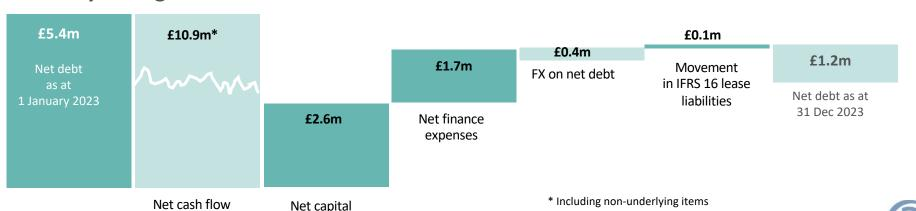
	2023	2022
Underlying EBITDA	£13.3m	£13.1m
Working capital movement	(£1.3m)	(£1.9m)
Other (tax and non-cash items)	(£1.1m)	(£1.8m)
Non-underlying items	£0.5m	£0.9m
Underlying net cashflow from operations	£11.4m	£10.3m
Underlying cash conversion %	85.7%	78.3%

2022

2022

# Further reduction in net debt driven by strong cash conversion

from operations

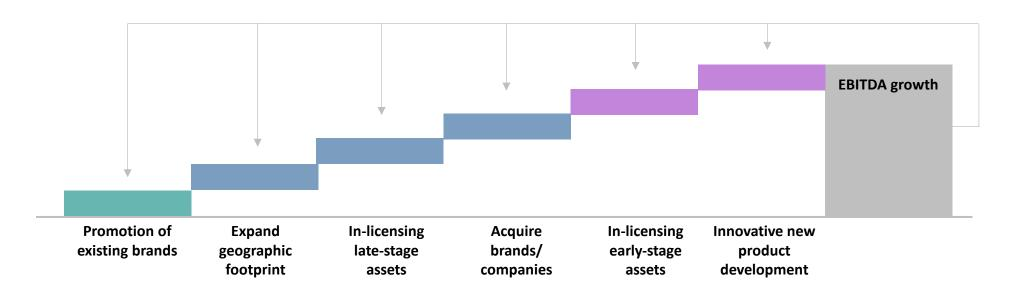






# Strategic priorities: how this can contribute to growth







## Business development: ambitious, active and disciplined

### Inorganic growth central to strategy

- Seeing increasing openness to explore dealmaking options
- Reallocation of internal resources further strengthens focus on identification and pursuit of M&A opportunities
- Animalcare continues to be highly active in pursuit of M&A and partnering opportunities
- Ambitious and disciplined in what we aim to bring into the Group
- Targeting value-creating deals that will:
  - strengthen pipeline (eg Orthros Medical)
  - optimise **geographic** footprint
  - generate sustainable **portfolio** growth
- Group exploring opportunities presented by Kane Biotech's decision to review its majority equity interest in STEM joint venture

#### Velocity increased

- >450 products and companies assessed
- >40 products and companies of interest
- ~7 products or companies in discussion
- 3 new product deals signed in 2023
- 1 NBO submitted and formal process participation





# Orthros VHH antibody-based agreement progressing

Partnership model yielding results; opening pathways to options for novel therapies

LICENCE AGREEMENT Agreement to co-develop.
Animalcare to commercialise, specific candidates that have already been identified

#### STATUS:

Clinical studies in equines ongoing

Dog studies pre year end

RESEARCH COLLABORATION

Working in partnership with Orthros Medical to identify effective Animal Health candidates in a broad range of indications and species for commercialisation through licence agreements

#### **STATUS:**

Studies initiated (preclinical) on third potential candidate.





# Capital allocation aligned to our strategic priorities

Investing in accelerating growth and value creation while rewarding shareholders

### **Capital priorities**

 Continued investment in people and operational excellence will underpin our

strong foundations for future growth

Inorganic growth

Organic growth

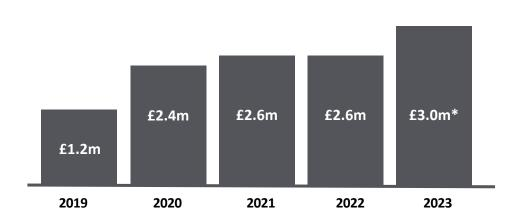
- Debt & equity capacity reserved for M&ADisciplined balance sheet management
- Disciplined balance sheet management targeting gearing of up to 2.0x EBITDA

New Product Development

Dividends

- Operating cash flow will fund our pipeline
- Target R&D investment at c.5% of revenues to build a balanced pipeline
- £11.8m returned to shareholders since 2019
- · Dividend policy unchanged

£11.8m returned to shareholders over last five years through dividends



<sup>\*</sup> Including proposed final dividend of 3.0p subject to shareholder approval at AGM

Group has c.£50m of funding capacity to allocate to inorganic growth and in-licensing late-stage assets



### **Summary and outlook**



- Group delivers revenue growth in 2023 with increased sales across all three product segments
- Continuing focus on larger-selling, more profitable brands manifested in improved gross margins
- Disposal of Identicare in February 2024 transforms financial position
- Orthros VHH antibody collaboration progresses and extended into equine condition as we continue to focus on new product development
- In 2024, we will continue to push for profitable growth and cash generation as we focus on stepping up investment in organic and inorganic opportunities equipped with significantly increased financial firepower



INVESTOR PRESENTATION

# Full year results 2023



# **APPENDIX**



Consolidated income statement	Unaudited	Unaudited	Unaudited			
For the year ended 31 December	underlying	non-underlying	total	Underlying	Non-underlying	Total
•	2023	2023	2023	2022	2022	2022
	£'000	£'000	£'000	£'000	£'000	£'000
Revenue	74,351	-	74,351	71,616	-	71,616
Cost of sales	(31,005)	-	(31,005)	(30,957)	-	(30,957)
Gross profit	43,346	-	43,346	40,659	-	40,659
Research and development expenses	(2,455)	(646)	(3,101)	(2,363)	(667)	(3,030)
Selling and marketing expenses	(12,316)	-	(12,316)	(13,547)	-	(13,547)
General and administrative expenses	(18,770)	(4,340)	(23,110)	(15,000)	(4,013)	(19,013)
Net other operating (expense)/income	2	(390)	(388)	4	(919)	(915)
Impairment losses	-	(22)	(22)	-	(918)	(918)
Operating profit	9,807	(5,398)	4,409	9,753	(6,517)	3,236
Finance costs	(1,419)	-	(1,419)	(1,752)	-	(1,752)
Finance income	675	-	675	1,110	-	1,110
Finance costs net	(744)	-	(744)	(642)	-	(642)
Share of net loss of joint venture accounted for using	(4.42)		(4.42)	(52)		(52)
the equity method	(142)	(=)	(142)	(52)		(52)
Profit before tax	8,921	(5,398)	3,523	9,059	(6,517)	2,542
Income tax expense	(2,376)	52	(2,324)	(1,487)	910	(577)
Profit for the period	6,545	(5,346)	1,199	7,572	(5,607)	1,965
Net profit attributable to:						
The owners of the parent	6,545	(5,346)	1,199	7,572	(5,607)	1,965
Earnings per share for profit attributable to the ordinary equity holders of the Company:						
Basic earnings per share	10.9p	-	2.0p	12.6p	-	3.3p
Diluted earnings per share	10.8p	-	2.0p	12.5p	-	3.2p



### **Consolidated cash flow**

For the year ended 31 December	Unaudited 2023 £'000	2022 £'000
Operating activities		
Profit before tax	3,523	2,542
Non-cash and operational adjustments		
Share in net loss of joint venture	142	52
Depreciation of property, plant and equipment	1,092	1,118
Amortisation of intangible assets	6,613	6,685
Impairment of intangible assets	22	918
Share-based payment expense	1,278	542
Gain on disposal of fixed assets		(146)
Non-cash movement in provisions	(2)	202
Movement allowance for bad debt, inventories and provisions	757	105
Finance income	(675)	(260)
Finance expense	1,419	1,001
Impact of foreign currencies	-	(235)
Fair value adjustment contingent consideration	-	140
Gain from IFRS 16 lease modification	(9)	(6)
Exercise of share options	3	-
Movements in working capital		
Increase in trade receivables	(319)	(5,875)
Decrease/(increase) in inventories	2,257	(2,735)
(Decrease)/increase in payables	(3,261)	6,706
Income tax paid	(1,913)	(1,325)
Net cash flow from operating activities	10,927	9,429

	Unaudited	
	2023	2022
	£'000	£'000
Investing activities		
Purchase of property, plant and equipment	(52)	(407)
Purchase of intangible assets	(2,501)	(2,540)
Proceeds from the sale of intangible assets	-	153
Capital contribution in joint venture	(306)	(325)
Net cash flow used in investing activities	(2,859)	(3,119)
Financing activities		
Repayment of loans and borrowings	(5,252)	(1,320)
Repayment of IFRS 16 lease liability	(955)	(996)
Dividends paid	(2,644)	(2,644)
Interest paid	(646)	(444)
Other financial expense	(99)	(292)
Net cash flow used in financing activities	(9,596)	(5,696)
Net (decrease)/increase of cash and cash equivalents	(1,528)	614
Cash and cash equivalents at beginning of year	6,035	5,633
Exchange rate differences on cash and cash equivalents	135	(212)
Cash and cash equivalents at end of year	4,642	6,035
Reconciliation of net cash flow to movement in net debt		
Net (decrease)/increase in cash and cash equivalents	(1,528)	614
Cash flow from decrease in debt financing	5,252	1,320
Foreign exchange differences on cash and borrowings	376	(715)
Movement in net debt during the year	4,100	1,219
Net debt at the start of the year	(5,402)	(5,330)
Movement in lease liabilities during the year	68	(1,291)
Net debt at the end of the year	(1,234)	(5,402)

